

© 2019 American Psychological Association ISSN: 0096-1523 2020, Vol. 46, No. 1, 1–9 http://dx.doi.org/10.1037/xhp0000700

OBSERVATION

Acting and Reacting: Is Intentional Binding Due to Sense of Agency or to Temporal Expectancy?

Miriam Ruess, Roland Thomaschke, and Andrea Kiesel Albert-Ludwigs-University of Freiburg

Intentional Binding (IB) refers to the phenomenon that we perceive effects we caused by a voluntary action earlier compared to stimuli we did not cause by our action. Although IB has been investigated in numerous studies and is routinely employed as an implicit measure for Sense of Agency, its underlying mechanisms are not yet clear. We investigated whether IB is based on Sense of Agency or on temporal expectancy. To this end, we compared how delay duration (250 ms vs. 600 ms) and duration predictability (valid vs. invalid) influence IB regarding Sense of Agency, measured as agency judgment (AJ), and temporal expectancy, measured as reaction time benefit (RTB). Results pattern were quite similar for IB and AJ but different for IB and RTB: IB and AJ decreased for longer delay duration, whereas the RTB increased for longer delay durations. An additional interaction of delay duration and duration predictability was only significant for AJ and RTB. Yet, the interactional pattern of delay duration and duration predictability on AJ did not differ from the result pattern of IB. Overall, results indicate IB to be rather driven by Sense of Agency than by temporal expectancy.

Public Significance Statement

Stimuli are perceived earlier when they are caused by an action than when they are not caused by an action—an effect referred to as Intentional Binding. We tested whether Intentional Binding is really driven by the action causing the stimulus or merely by the action making the stimulus temporally predictable. Our results suggest that Intentional Binding is really driven by the action causing the effect, but Intentional Binding is not strictly dependent on Sense of Agency.

Keywords: Sense of Agency, Intentional Binding, delay duration, temporal expectancy

We perceive a stimulus (e.g., a sound) we elicited by our intentional action (e.g., a keystroke) earlier in time compared to a stimulus not elicited by our action (Intentional Binding [IB]; Haggard, Clark, & Kalogeras, 2002; for a review, see Moore & Obhi, 2012). However, it is not yet clear which aspect of an action drives IB. Haggard et al. (2002) suggested Sense of Agency to be the crucial aspect: We perceive the external stimulus earlier be-

1

cause we perceive it to be caused by our own preceding action. More precisely, temporal perception seems to differ if a voluntary action is involved (e.g., Bueti & Walsh, 2010; Haggard et al., 2002; Mioni, Stablum, McClintock, & Grondin, 2014), that is, if the causing instance is a voluntary action (i.e., causation by a vivid aspect of the environment) and not just a mere stimulation (i.e., causation by another stimulus). In fact, besides measuring Sense of Agency explicitly by asking for a judgment of the degree of agency (agency judgment [AJ]), many studies also often assess Sense of Agency indirectly, using IB as an implicit measure (Moore, 2016).

Yet, Hughes, Desantis, and Waszak (2013) have argued that IB is substantially driven by temporal expectancy as well: The action serves as a warning signal for the effect (independently from causing it), thereby inducing IB merely by making it temporally predictable that after a certain delay the effect will occur. After temporally predictable stimuli, we are known to be more reliably prepared at the correct moment of target occurrence compared to after less predictable and, thus, less expected stimuli (Näätänen, Muranen, & Merisalo, 1974; Seibold, Fiedler, & Rolke, 2011), independent from any causal relationship between warning signal

This article was published Online First November 7, 2019.

Miriam Ruess, Roland Thomaschke, and Andrea Kiesel, Cognition, Action, and Sustainability Unit, Department of Psychology, Albert-Ludwigs-University of Freiburg.

The study was funded by Deutsche Forschungsgemeinschaft Grant KI.1388/3-2.

We thank M. B. Steinborn for very constructive comments on a previous version of this paper.

Raw data and material are available at https://osf.io/z93v8/.

Correspondence concerning this article should be addressed to Miriam Ruess, Cognition, Action, and Sustainability Unit, Department of Psychology, Albert-Ludwigs-University of Freiburg, Engelbergerstraße 41, D-79085 Freiburg, Germany 79085. E-mail: ruess@psychologie.uni-freiburg.de

and predicted stimulus. Studies investigating temporal expectancy typically measure reaction times (RTs) to stimuli following a warning signal with a delay (e.g., a sound) and the duration of the delay is more or less predictable by different means (see Thomaschke & Dreisbach, 2015, for an overview). RTs to stimuli preceded by a warning signal are shorter compared to RTs to stimuli without a warning signal (RT benefit [RTB]; Wundt, 1874).

Please note, this benefit from expectancy on RT might be due to sped-up processing in perceptual (Bueti, Bahrami, Walsh, & Rees, 2010; Rolke, 2008; Seibold, Bausenhart, Rolke, & Ulrich, 2011; Seibold, Fiedler, et al., 2011; Seibold & Rolke, 2014a, 2014b), central (Broadbent & Gregory, 1965; Hackley & Valle-Inclán, 2003), and motor (Mattes & Ulrich, 1997; Sanders, 1980) processing stages (see Thomaschke, Hoffmann, Haering, & Kiesel, 2016; Thomaschke, Kiesel, & Hoffmann, 2011, for discussions). However, we do not make any presumption concerning the exact process responsible for expectancy speeding up RT, because all cited studies agree that RT is a direct measure of expectancy, and the latter aspect is crucial for the present study.

Theoretically, temporal expectancy can be manipulated orthogonally to Sense of Agency. Yet, the majority of empirical studies in IB confound both manipulations, in the way that the Sense of Agency condition is also temporally predictable. Thus, both accounts can potentially explain the majority of existing IB studies.

Interestingly, Sense of Agency in terms of AJ and temporal expectancy in terms of RTB do both strongly depend on whether the delay between action and effect-or warning signal and target—is short or long (i.e., the duration). Former investigations on AJ with durations between 0 and 1,000 ms observed strong AJ for very short durations (also < 300 ms) with a decrease for longer durations (Wen, Yamashita, & Asama, 2015). On the contrary, former investigations on RTB reliably observed RTB only for durations longer than 300 ms (Bertelson & Tisseyre, 1968; Los & Schut, 2008; Niemi & Näätänen, 1981). In addition, for RTB, the influence of duration depends crucially on the predictability of this duration. With a predictable, constant duration between warning signal and target stimulus, RTs increase with duration (Los & Van Den Heuvel, 2001; Steinborn, Langner, & Huestegge, 2017), whereas, for unpredictable, varying durations, RTs decrease with duration (Steinborn & Langner, 2011). For AJ, predictability had less impact in a previous study (Ruess, Thomaschke, & Kiesel, 2017a). Thus, duration and predictability divergently influence AJ and RTB. Furthermore, for IB, the influence of duration awaits further clarification and results of the influence of predictability on IB are rather mixed (Ruess, Thomaschke, & Kiesel, 2017b, 2018b).

So far, studies tried to reveal the driving aspect of IB mainly by investigating, in a correlative manner, how IB relates to AJ (e.g., Dewey & Knoblich, 2014). Yet, besides Sense of Agency measured by AJ, alternative potential driving aspects, like temporal expectancy measured by RTB, need to be investigated. In addition, instead of assessing mere correlations, the measures' variability depending on manipulated factors (i.e., like duration and predictability) needs to be assessed and compared with IB's variability depending on the same factors in order to more clearly determine which aspect drives IB.

In the present study, we aimed to investigate whether IB is rather driven by Sense of Agency or by temporal expectancy. To this end, we assessed IB as well as AJ for Sense of Agency and RTB for temporal expectancy. We measured all three under the same duration and predictability variations, by employing a duration of 250 ms and 600 ms and by presenting one of the durations predictably (i.e., in 80% of all trials) and the other one unpredictably (i.e., in 20% of all trials). Thus, we were able to compare the pattern of influence of duration and predictability on IB with the pattern of influence of both variables on AJ and RTB, respectively.¹ On the one hand, if Sense of Agency mainly drives IB, we would expect a similar results pattern for IB and AJ. This would mean strong IB and AJ already for short durations smaller than 300 ms with a decrease of IB and AJ for longer durations and no influence of predictability. On the other hand, if temporal expectancy mainly drives IB, we would expect a similar results pattern for IB and RTB. This would mean no or less IB and RTB for short durations smaller than 300 ms and an interaction of the duration factor with the predictability factor for IB and RTB, in terms of an increase of both measures for unpredictable durations, but a decrease of both measures for predictable durations.

Method

Participants

Seventy-eight participants (52 females, mean age = 25.96, SD = 6.76) were tested, in exchange for 24 Euros or partial research course credit. Data of one participant were excluded due to technical problems. Sample size was determined by a power analysis for the interaction of duration and predictability. Based on own previous studies on IB with similar designs (Ruess et al., 2017b), we estimated an effect size of $\eta_p^2 = .06$. Thus, in order to detect IB with an α level of .05 and a statistical power of $1 - \beta = .99$, a sample of N = .74 was required. Because some more participants had signed in for the study, we finally collected the data of 78 participants.

Apparatus and Stimuli

All materials were presented to participants in German. The experiment was run using E-Prime 2.0 (Schneider, Eschmann, & Zuccolotto, 2012) and presented on a standard PC with a 24-in. LCD screen (1,920 \times 1,080 pixels, 144-Hz refresh rate). For reasons of comparability, the so-called Libet Clock (Libet, Gleason, Wright, & Pearl, 1983; Wundt, 1887; see Figure 1) was presented in all three parts of the experiment (i.e., IB, AJ, and RTB), although it was relevant only to assess IB. It involves the visual display of an analogue clock (diameter 4.4 cm, 12 labeled "minute" intervals, clock hand 1.5 cm, 2,560 ms/full rotation; for a new open source tool, see Garaizar, Cubillas, & Matute, 2016). In the experimental conditions, the keys "1" and "2" of the keyboard (main board, not number pad) were operated with the index and the middle finger of the left hand (as action; Barlas, Hockley, & Obhi, 2017). As effect (and as stimulus in the baseline conditions), a sinusoidal tone of 400 Hz was presented for 150 ms by Auna ANC-10 10028682 headphones.

¹ Orthogonally manipulating Sense of Agency and temporal expectancy was not possible, because Sense of Agency automatically coincides with temporal expectancy in the applied paradigm.

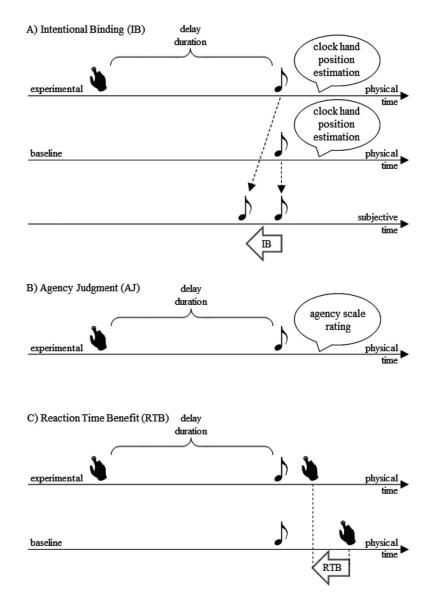




Figure 1. Clock paradigm for assessing Intentional Binding (IB; upper panel, A) and agency judgment (AJ; middle panel, B) paradigm for assessing Sense of Agency, as well as reaction time benefit (RTB; lower panel, C) paradigm for assessing temporal expectancy. (A) In the experimental conditions of the clock paradigm (Haggard et al., 2002), participants saw a rotating clock hand while we asked them to press one of two possible keys. The keystroke (action) was followed by the effect tone either after a short (250 ms) or after a long (600 ms) duration. This duration was either validly predicted by the keystroke (in 80% of the trials) or invalidly predicted (in 20% of the trials; complementary probabilistic mapping for the two key alternatives). In the baseline condition, the tone occurred without preceding action (keystroke). In the experimental and baseline conditions of the IB part, participants estimated the clock hand's position at tone onset. IB was calculated as the difference between mean estimates in experimental and baseline conditions (separately for all four duration conditions: short vs. long, valid vs. invalid). (B) In the AJ part, there was only an experimental condition, in which the participants' action caused the effect tone. Participants judged to which degree their action had influenced the occurrence of the following tone by selecting the respective position on a scale (Haering & Kiesel, 2016). We calculated AJ as mean AJs on effect occurrence, separately for all four duration conditions. (C) In the RTB part, there was an experimental and baseline condition, similar to the IB part. Yet, instead of asking for temporal estimates of tone occurrence, we asked participants to react after tone occurrence as fast as possible by pressing a key. RTB was calculated as the difference between mean RTs in experimental and baseline conditions (separately for all four duration conditions: short vs. long, valid vs. invalid).

Procedure

In three sessions (with 1 hr duration each) on separate days, we assessed IB, AJ, and RTB. We held the order of the three parts constant in all three sessions for each participant but counterbalanced across participants.

At trial start, we presented the clock and the clock hand immediately started to rotate at a random position. In the experimental conditions, participants had to wait until the clock hand had revolved at least once before pressing one of the two possible keys at a freely chosen point in time (the action). We instructed them not to press at a preplanned clock position or point in time and to randomly choose which key to press, merely trying to press each key roughly equally often. In the breaks between blocks, participants received feedback on how often they had pressed the right and left key (only after experimental blocks). The action (keystroke) caused the effect (tone occurrence) after a delay duration of either 250 ms or 600 ms. In the baseline condition, we did not ask for a keystroke (no action) and presented the tone randomly 2,560 to 5,120 ms after trial start. In experimental and baseline conditions, the clock hand disappeared 2,000 to 3,000 ms after tone occurrence.


The rest of the trial procedure differed for the three parts: In the IB part, participants had to, retrospectively, estimate the position of the clock hand at the moment of tone onset by using the number pad of the keyboard (right hand, in minutes 1–60; cf. Haggard et al., 2002). In the AJ part, participants had to indicate their AJ on a visual analogous scale ranging from 0% to 100% (cf. Haering & Kiesel, 2016; see Figure 2). Participants chose the desired position on the scale by tracing and left pressing the mouse cursor. In the RTB part, participants had to react as fast as possible after tone onset (while the clock was still visible) by pressing the "k" key of the keyboard (right hand). If participants did not react within 3,000 ms, we reminded them to react as fast as possible and, after confirming by pressing the space key, the trial restarted. If participants reacted before tone occurrence, we reminded them not to (re)act before tone occurrence and the trial restarted.

Participants were not informed about the hypotheses, although the effects under scrutiny operate typically below participants' awareness (e.g., Moore & Obhi, 2012; Thomaschke & Dreisbach, 2015). The IB and RTB part started with two practice trials for the baseline and experimental conditions, respectively (in the experimental practice trials, effects occurred after a delay of 425 ms). It was followed by a baseline condition block of 15 trials and two experimental condition blocks of 50 trials (50 trials \times 2 blocks \times 3 sessions = 300 trials overall), and it concluded with another baseline condition block of 15 trials (15 trials \times 2 blocks \times 3 sessions = 90 trials overall). The AJ part also comprised the same structure, except that it did not include a baseline condition, because it would not make any sense to ask for AJ if no action was required.

In the experimental conditions, each of two key alternatives caused the effect either after a valid (high predictability; in 80% of the trials; 40 trials \times 2 blocks \times 3 sessions = 240 trials overall for each part) or after an invalid (low predictability; in 20% of the trials; 10 trials \times 2 blocks \times 3 sessions = 60 trials overall for each part) duration. The probabilistic mapping of key alternative to duration was constant throughout the whole experiment for each participant but counterbalanced across participants.

Data Analysis

For IB, for each participant, we computed the trialwise differences between estimated and actual clock hand position at effect occurrence and transformed the resulting angle differences into temporal differences (angle difference * 2,560 ms/60). We discarded trials in which the temporal difference deviated more than \pm 2.5 *SD* from the participant's mean difference in the respective condition (baseline vs. experimental; short vs. long, valid vs. invalid duration; on average 2.08%; cf. Ruess et al., 2017b, 2018a, 2018b). We averaged temporal differences separately for each condition. Finally, we calculated IB separately for all four duration conditions (short vs. long, valid vs. invalid), subtracting experi-



ob ein Ton ertönte oder nicht!

Figure 2. Scale for judging the degree to which the participants' action (keystroke) influenced the occurrence of the following effect tone (i.e., "I think with my mouse click I had . . . influence on tone occurrence"; agency judgment, AJ; Haering & Kiesel, 2016). The scale ranged from 0% ("no influence at all"), 50% ("medium influence"), up to 100% ("total influence"). The AJ part consisted only of an experimental condition where the effect was elicited by one of two action alternatives either after a short (250 ms) or long (600 ms) duration, and this duration was either valid (high predictability; in 80% of the trials) or invalid (low predictability; in 20% of the trials).

ACTING AND REACTING

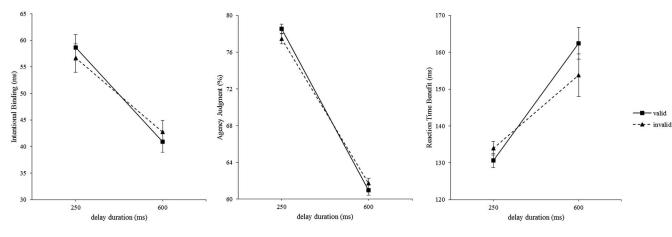


Figure 3. Intentional Binding (IB), agency judgment (AJ), and reaction time benefit (RTB), depicted as separate graphs (from left to right). Each graph shows the measures depending on duration (250 ms vs. 600 ms) and predictability (valid vs. invalid). We indicate IB by positive values (baseline minus experimental conditions), AJ in percentage (%) of perceived influence on effect tone occurrence, and RTB (baseline minus experimental conditions) by positive values (see Method). Error bars represent inferential confidence intervals, according to Tryon (2001). The intervals are analogous to paired-sample *t* tests between valid and invalid conditions.

mental from baseline values (cf. Haggard et al., 2002). Thus, positive values indicate IB occurrence (the time point of a tone was perceived earlier if it was caused by an action than if it was not caused by an action).

For AJ, for each participant, we transformed the trialwise mouse cursor position into percentage values. We discarded trials in which these values deviated more than ± 2.5 SD from participant's mean value in the respective duration condition (on average 2.08%). Finally, we averaged the trialwise percentage values separately for all four duration conditions.

For RTB, for each participant, we excluded from analyses every first trial of a block and all trials after too fast reaction trials (keystroke before effect). In addition, we discarded all trials in which the RTs deviated more than ± 2.5 SD from the participant's mean RTs in the respective condition (on average 3.13%). We averaged RTs separately for each condition. Finally, we computed RTB separately for all four duration conditions, subtracting experimental from baseline RTs. Thus, positive values indicate RTB occurrence (RTs were faster after action effects than after stimuli not caused by an action).

We excluded one participant's data from analyses due to a significant deviation of IB from the mean IB of all participants (Tukey, 1977). We report all results with α level of .05.

Results

IB Results

All conditions (short vs. long, valid vs. invalid) showed significant IB, ps < .001 (see Appendix A). In a within-subjects 2 × 2 analysis of variance (ANOVA; duration and predictability), we observed a significant main effect of duration, F(1, 75) = 6.78, p = .011, $\eta_p^2 = .08$, $M_{250 \text{ ms}} = 58$, $SE_{250 \text{ ms}} = 6.30$, $M_{600 \text{ ms}} = 42$, $SE_{600 \text{ ms}} = 5.90$. The main effect of predictability and the Duration × Predictability interaction were not significant, p > .250, η_p^2 (predictability) < .01, η_p^2 (Duration × Predictability) = .01 (see Figure 3).²

AJ Results

For all conditions (short vs. long, valid vs. invalid), AJ was significantly larger than 50%, ps < .05 (see Appendix A). In a within-subjects 2 × 2 ANOVA (Duration × Predictability), we observed a significant main effect of duration, F(1, 75) = 74.04, p < .001, $\eta_p^2 = .50$, $M_{250 \text{ ms}} = 77.99$, $SE_{250 \text{ ms}} = 2.36$, $M_{600 \text{ ms}} = 61.35$, $SE_{600 \text{ ms}} = 2.78$, and a significant interaction of Duration × Predictability, F(1, 75) = 4.14, p = .045, $\eta_p^2 = .05$. The short valid compared to the short invalid condition differed significantly, t(65) = 2.15, p = .035, but not the long valid compared to the long invalid condition, t(65) = -1.33, p = .186. The main effect of predictability was not significant, p > .250, $\eta_p^2 < .01$ (see Figure 3).

RTB Results

All conditions (short vs. long, valid vs. invalid) showed significant RTB, ps < .05 (see Appendix A). In the within-subjects 2 × 2 ANOVA (Duration × Predictability), we observed a significant main effect of duration, F(1, 75) = 51.15, p < .001, $\eta_p^2 = .41$, $M_{250 \text{ ms}} = 132.30$, $SE_{250 \text{ ms}} = 5.53$, $M_{600 \text{ ms}} = 158.13$, $SE_{600 \text{ ms}} = 4.64$, and a significant interaction of Duration × Predictability, F(1, 75) = 5.39, p = .023, $\eta_p^2 = .07$. The short valid compared to the short invalid condition, t(65) = -1.80, p = .077, and the long valid compared to the long invalid condition, t(65) = 1.71, p = .091, did not differ significantly from each other. The main effect of predictability was not significant, p > .250, $\eta_p^2 = .07$ (see Figure 3).

Correlations

We did not observe significant correlations of participants' mean IB, mean AJ, and mean RTB values, ps > .05,

² The average action time after trial start was M = 3,414, SE = 1,037.43.

6

 $r_{(\text{IB AJ})} = -.20$, $CI_{(\text{IB AJ})} = [-.43, .03]$, $r_{(\text{IB RTB})} = .05$, $CI_{(\text{IB RTB})} = [-.17, .28]$, $r_{(\text{AJ RTB})} = -.09$, $CI_{(\text{AJ RTB})} = [-.32, .13]$; see Appendix B.

Discussion

We investigated whether IB is rather driven by Sense of Agency or by temporal expectancy. Therefore, we assessed whether the pattern of influence of duration (between keystroke, i.e., action, and effect tone; 250 ms vs. 600 ms) and predictability (valid vs. invalid) on IB is akin to the influence of both variables on AJ (explicit Sense of Agency) or akin to their influence on RTB (temporal expectancy). We observed a similar influence of duration for IB and AJ, with a decrease of both measures for longer durations, whereas RTB increased for longer durations. However, we observed an influence of predictability in terms of an interaction of duration and predictability only for AJ and RTB, whereas for IB, we did not find an influence of predictability.

Overall, results pattern were quite similar for IB and AJ: The stronger IB and AJ for the short compared to the long duration are in line with previous studies investigating the influence of duration on IB (e.g., Haggard et al., 2002; Ruess, Thomaschke, Haering, Wenke, & Kiesel, 2018) and AJ (e.g., Wen et al., 2015), respectively. However, for AJ, we observed a modulation by predictability in that we observed an influence of predictability only for shorter durations. For IB, numerically, we observed a similar interaction. Yet, this did not reach significance.³

The different influence pattern of duration and predictability on IB and RTB indicates that IB is rather independent from temporal expectancy. It speaks against a functional role of IB for eliciting RTB of action effects. Either IB has some other functions or it may be rather a by-product of action execution that could be interpreted as a detrimental distorted time perception in action contexts. In all four conditions, we observed an RTB with the mere presence of a warning signal in the sense of an action, relative to when there is no such signal. Yet, like the common RTB, with a stimulus as warning signal instead of an action (Wundt, 1874), we observed that an RTB needs time to build up: The RTB was weaker for short compared to longer durations. This results pattern is often referred to as variable foreperiod effect (e.g., Bertelson & Tisseyre, 1968; Los & Schut, 2008; Niemi & Näätänen, 1981; Steinborn, Rolke, Bratzke, & Ulrich, 2009). Additionally, for short durations, the RTB was stronger for unpredictable compared to predictable durations, whereas for long durations, it was the opposite. Yet, both tendencies were only marginally significant.

Overall, our results indicate that IB is rather driven by Sense of Agency (i.e., similarity to AJ) than by temporal expectancy (i.e., no similarity to RTB).

References

- Barlas, Z., Hockley, W. E., & Obhi, S. S. (2017). The effects of freedom of choice in action selection on perceived mental effort and the sense of agency. *Acta Psychologica*, 180, 122–129. http://dx.doi.org/10.1016/j .actpsy.2017.09.004
- Bertelson, P., & Tisseyre, F. (1968). The time-course of preparation with regular and irregular foreperiods. *Quarterly Journal of Experimental Psychology*, 20, 297–300. http://dx.doi.org/10.1080/14640746808400165
- Broadbent, D. E., & Gregory, M. (1965). On the interaction of S-R compatibility with other variables affecting reaction time. *British Journal of Psychology*, 56, 61–67. http://dx.doi.org/10.1111/j.2044-8295 .1965.tb00944.x
- Bueti, D., Bahrami, B., Walsh, V., & Rees, G. (2010). Encoding of temporal probabilities in the human brain. *Journal of Neuroscience*, 30, 4343–4352. http://dx.doi.org/10.1523/JNEUROSCI.2254-09.2010
- Bueti, D., & Walsh, V. (2010). Memory for time distinguishes between perception and action. *Perception*, 39, 81–90. http://dx.doi.org/10.1068/ p6405
- Dewey, J. A., & Knoblich, G. (2014). Do implicit and explicit measures of the sense of agency measure the same thing? *PLoS ONE*, 9, e110118. http://dx.doi.org/10.1371/journal.pone.0110118
- Garaizar, P., Cubillas, C. P., & Matute, H. (2016). A HTML5 open source tool to conduct studies based on Libet's clock paradigm. *Scientific Reports*, 6, 32689. http://dx.doi.org/10.1038/srep32689
- Hackley, S. A., & Valle-Inclán, F. (2003). Which stages of processing are speeded by a warning signal? *Biological Psychology*, 64, 27–45. http:// dx.doi.org/10.1016/S0301-0511(03)00101-7
- Haering, C., & Kiesel, A. (2016). Time perception and the experience of agency. *Psychological Research*, 80, 286–297. http://dx.doi.org/10 .1007/s00426-015-0654-0
- Haggard, P., Clark, S., & Kalogeras, J. (2002). Voluntary action and conscious awareness. *Nature Neuroscience*, 5, 382–385. http://dx.doi .org/10.1038/nn827
- Hughes, G., Desantis, A., & Waszak, F. (2013). Mechanisms of intentional binding and sensory attenuation: The role of temporal prediction, temporal control, identity prediction, and motor prediction. *Psychological Bulletin*, 139, 133–151. http://dx.doi.org/10.1037/a0028566
- Libet, B., Gleason, C. A., Wright, E. W., & Pearl, D. K. (1983). Time of conscious intention to act in relation to onset of cerebral activity (readiness-potential). The unconscious initiation of a freely voluntary act. *Brain: A Journal of Neurology*, 106(3), 623–642. http://dx.doi.org/10 .1093/brain/106.3.623
- Los, S. A., & Schut, M. L. J. (2008). The effective time course of preparation. *Cognitive Psychology*, 57, 20–55. http://dx.doi.org/10 .1016/j.cogpsych.2007.11.001
- Los, S. A., & van den Heuvel, C. E. (2001). Intentional and unintentional contributions to nonspecific preparation during reaction time foreperiods. *Journal of Experimental Psychology: Human Perception and Performance*, 27, 370–386. http://dx.doi.org/10.1037/0096-1523.27.2.370
- Mattes, S., & Ulrich, R. (1997). Response force is sensitive to the temporal uncertainty of response stimuli. *Perception & Psychophysics*, 59, 1089– 1097. http://dx.doi.org/10.3758/BF03205523
- Mioni, G., Stablum, F., McClintock, S. M., & Grondin, S. (2014). Different methods for reproducing time, different results. *Attention, Perception, & Psychophysics, 76,* 675–681. http://dx.doi.org/10.3758/s13414-014-0625-3
- Moore, J. W. (2016). What is the sense of agency and why does it matter? *Frontiers in Psychology*, 7, 1272. http://dx.doi.org/10.3389/fpsyg.2016 .01272
- Moore, J. W., & Obhi, S. S. (2012). Intentional binding and the sense of agency: A review. *Consciousness and Cognition: An International Journal*, 21, 546–561. http://dx.doi.org/10.1016/j.concog.2011.12.002

³ The difference between IB and AJ with regard to the significance of the duration \times predictability interaction might suggest at first sight a true difference between IB and AJ. Yet, a follow-up analysis revealed that the difference in significance is more likely due to random than to a true underlying difference. We calculated the numeric size of the interaction for each participant for IB and for AJ and compared these scores by a *t* test. The test was not significant: t(75) = 1.29, p = .201. An analogous Bayes test (Rouder, Speckman, Sun, Morey, & Iverson, 2009) provided even moderate evidence in favor of the null: $\lambda = 4.24$.

- Näätänen, R., Muranen, V., & Merisalo, A. (1974). Timing of expectance peak in simple reaction time situation. *Acta Psychologica*, *38*, 461–470. http://dx.doi.org/10.1016/0001-6918(74)90006-7
- Niemi, P., & Näätänen, R. (1981). Foreperiod and simple reaction time. *Psychological Bulletin*, 89, 133–162. http://dx.doi.org/10.1037/0033-2909.89.1.133
- Rolke, B. (2008). Temporal preparation facilitates perceptual identification of letters. *Perception & Psychophysics*, 70, 1305–1313. http://dx.doi .org/10.3758/PP.70.7.1305
- Rouder, J. N., Speckman, P. L., Sun, D., Morey, R. D., & Iverson, G. (2009). Bayesian t tests for accepting and rejecting the null hypothesis. *Psychonomic Bulletin & Review*, 16, 225–237. http://dx.doi.org/10 .3758/PBR.16.2.225
- Ruess, M., Thomaschke, R., Haering, C., Wenke, D., & Kiesel, A. (2018). Intentional binding of two effects. *Psychological Research*, 82, 1102– 1112. http://dx.doi.org/10.1007/s00426-017-0892-4
- Ruess, M., Thomaschke, R., & Kiesel, A. (2017a). Earlier effects are more often perceived as one's own action effects. *Timing & Time Perception*, 5, 228–243. http://dx.doi.org/10.1163/22134468-00002091
- Ruess, M., Thomaschke, R., & Kiesel, A. (2017b). The time course of intentional binding. *Attention, Perception, & Psychophysics*, 79, 1123– 1131. http://dx.doi.org/10.3758/s13414-017-1292-y
- Ruess, M., Thomaschke, R., & Kiesel, A. (2018a). Intentional binding of visual effects. Attention, Perception, & Psychophysics, 80, 713–722. http://dx.doi.org/10.3758/s13414-017-1479-2
- Ruess, M., Thomaschke, R., & Kiesel, A. (2018b). The time course of intentional binding for late effects. *Timing & Time Perception*, 6, 54–70. http://dx.doi.org/10.1163/22134468-00002099
- Sanders, A. F. (1980). Some effects of instructed muscle tension on choice reaction time and movement time. In R. S. Nickerson (Ed.), *Attention* and performance VIII (pp. 59–74). Hillsdale, NJ: Erlbaum.
- Schneider, W., Eschmann, A., & Zuccolotto, A. (2012). E-Prime user's guide. Pittsburgh, PA: Psychology Software Tools, Inc.
- Seibold, V. C., Bausenhart, K. M., Rolke, B., & Ulrich, R. (2011). Does temporal preparation increase the rate of sensory information accumulation? *Acta Psychologica*, 137, 56–64. http://dx.doi.org/10.1016/j .actpsy.2011.02.006
- Seibold, V. C., Fiedler, A., & Rolke, B. (2011). Temporal attention shortens perceptual latency: A temporal prior entry effect. *Psychophysiology*, 48, 708–717. http://dx.doi.org/10.1111/j.1469-8986.2010 .01135.x
- Seibold, V. C., & Rolke, B. (2014a). Does temporal preparation facilitate visual processing in a selective manner? Evidence from attentional

capture. Acta Psychologica, 151, 51-61. http://dx.doi.org/10.1016/j .actpsy.2014.05.012

- Seibold, V. C., & Rolke, B. (2014b). Does temporal preparation speed up visual processing? Evidence from the N2pc. *Psychophysiology*, 51, 529–538. http://dx.doi.org/10.1111/psyp.12196
- Steinborn, M. B., & Langner, R. (2011). Distraction by irrelevant sound during foreperiods selectively impairs temporal preparation. *Acta Psychologica*, 136, 405–418. http://dx.doi.org/10.1016/j.actpsy.2011.01 .008
- Steinborn, M. B., Langner, R., & Huestegge, L. (2017). Mobilizing cognition for speeded action: Try-harder instructions promote motivated readiness in the constant-foreperiod paradigm. *Psychological Research*, *81*, 1135–1151. http://dx.doi.org/10.1007/s00426-016-0810-1
- Steinborn, M. B., Rolke, B., Bratzke, D., & Ulrich, R. (2009). Dynamic adjustment of temporal preparation: Shifting warning signal modality attenuates the sequential foreperiod effect. *Acta Psychologica*, 132, 40–47. http://dx.doi.org/10.1016/j.actpsy.2009.06.002
- Thomaschke, R., & Dreisbach, G. (2015). The time-event correlation effect is due to temporal expectancy, not to partial transition costs. *Journal of Experimental Psychology: Human Perception and Performance*, 41, 196–218. http://dx.doi.org/10.1037/a0038328
- Thomaschke, R., Hoffmann, J., Haering, C., & Kiesel, A. (2016). Timebased expectancy for task relevant stimulus features. *Timing & Time Perception*, 4, 248–270. http://dx.doi.org/10.1163/22134468-00002069
- Thomaschke, R., Kiesel, A., & Hoffmann, J. (2011). Response specific temporal expectancy: Evidence from a variable foreperiod paradigm. *Attention, Perception, & Psychophysics, 73,* 2309–2322. http://dx.doi .org/10.3758/s13414-011-0179-6
- Tryon, W. W. (2001). Evaluating statistical difference, equivalence, and indeterminacy using inferential confidence intervals: An integrated alternative method of conducting null hypothesis statistical tests. *Psychological Methods*, 6, 371–386. http://dx.doi.org/10.1037/1082-989X.6.4 .371
- Tukey, J. W. (1977). *Exploratory data analysis*. Reading, PA: Addison Wesley.
- Wen, W., Yamashita, A., & Asama, H. (2015). The influence of actionoutcome delay and arousal on sense of agency and the intentional binding effect. *Consciousness and Cognition: An International Journal*, 36, 87–95. http://dx.doi.org/10.1016/j.concog.2015.06.004
- Wundt, W. (1874). Grundzüge der Physiologischen Psychologie. Leipzig, Germany: Wilhelm Engelmann.
- Wundt, W. (1887). Grundzüge der Physiologischen Psychologie (3rd ed.). Leipzig, Germany: Wilhelm Engelman.

(Appendices follow)

Appendix A

Mean Baseline and Experimental Condition Values and Resulting Intentional Binding and Reaction Time Benefit, and Mean Experimental Condition Values of Agency Judgment

Table A1

Results in BL (Only for IB and RTB and Not for AJ) and EX (Only for IB and RTB) Conditions and DM (for IB and RTB, Calculated as Difference of BL - EX)

Delay validity	Delay duration	BL M	EX M	DM M
IB				
		55 (9)	/	/
Valid	250 ms	1	-4(12)	59 (6)
	600 ms	/	14 (10)	41 (6)
Invalid	250 ms	/	-2(12)	57 (7)
	600 ms	/	12 (10)	43 (6)
AJ				
Valid	250 ms	/	/	79 (2)
	600 ms	/	/	61 (3)
Invalid	250 ms	/	/	77 (2)
	600 ms	/	/	62 (3)
RTB				
		429 (4)	/	/
Valid	250 ms	/	299 (6)	131 (6)
	600 ms	/	267 (5)	162 (4)
Invalid	250 ms	/	295 (5)	134 (6)
	600 ms	/	276 (7)	154 (6)

Note. Two different delay durations between action and effect were employed (250 ms vs. 600 ms) and mapped to response keys either validly (in 80% of the trials) or invalidly (in 20% of the trials). All IB and RTB results are displayed in ms. All AJ results are displayed in %. Standard errors are depicted in parentheses behind means. BL = baseline; IB = Intentional Binding; RTB = reaction time benefit; AJ = agency judgment; EX = experimental; DM = dependent measure.

(Appendices continue)

personal use of the individual user and is not to be disseminated broadly.
the
This article is intended solely for

Appendix B

Correlations of Intentional Binding, Agency Judgment, and Reaction Time Benefit

Table B1

Correlations of Mean IB, Mean AJ, and Mean RTB and of Each IB, AJ, and RTB Delay Condition (Valid vs. Invalid, Short vs. Long)

					IB	n			4	ſ			RTB	B	
				Valid	lid	Invalid	lid	V	Valid	Inv	Invalid	Va	Valid	Inva	Invalid
Variable IB	IB, Mean	AJ, Mean	RTB, Mean	250 ms	600 ms	250 ms	600 ms	250 ms	600 ms	250 ms	600 ms	250 ms	600 ms	250 ms	600 ms
Mean	1	197	.053	.877**	.858**	.838***	.828**	168	201	161	173	.028	.07	.058	.053
ean		1	-00	185	151	205	132	.916**	.943**	.898	.938**	136	038	114	.028
KIB Mean			1	.104	018	.065	.025	029	124	-000	16	.959**	.907**	.927**	.695**
s Valid															
250 ms				1	.512** 1	.923** 406**	.497** 015**	145 - 144	2 - 143	153 - 117	161 - 130	.13 - 002	.085	.116 - 026	031
Invalid					-	064.	C+C.	+ +	C+ T:	/ 11.	661.	760.	000	070.	+ 71.
250 ms 600 ms						1	.451** 1	163	218 13	188 103	166 12	- 037	.032	.088 720	.021
							•								
Valid 250 ms									.732**	.981***	.738**	06	014	.043	.084
600 ms									1	.714**	.981**	175	05	155	019
Invalid 2.50 ms										_	.703**	- 054	024	- 037	095
600 ms											1	202	097	174	044
RTB Valid															
250 ms												1	.773**	.945**	.594**
600 ms													1	.739**	.564**
250 ms														1	.603***
600 ms															1

ACTING AND REACTING

Received May 25, 2018 Revision received August 21, 2019 Accepted August 23, 2019